







The Food Recovery Hierarchy & Sustainable Food Management

Sustainable Materials Management

Food Recovery Challenge



Changing how we think about our resources today for our children's tomorrow

Amanda Hong

Environmental Protection Agency, Pacific Southwest Region CalRecycle Zone Works, May 7th 2014



Presentation Roadmap

- Food Waste Statistics
- Food Recovery Hierarchy



By Foerster (Own work) [CC0], via Wikimedia Commons

- EPA Sustainable Food Management
 - **Programs**
- EPA Food Waste Tools
- Other resources







Food is too good to waste!

- Wasted food costs US \$165 billion annually.
- Single largest and least recovered waste stream in the US
- Food + Landfill =Methane Emissions
- While 1 in 6
 Americans lack a secure supply of food.



(Sources: USDA, EPA. Photo Credit: Jonathan Bloom)



Energy, Water, and Resources Wasted





To grow wasted food: we use 300 million barrels of oil and more than a quarter of the freshwater consumed in the US, not to mention pesticides and fertilizer



Food Packaging Waste

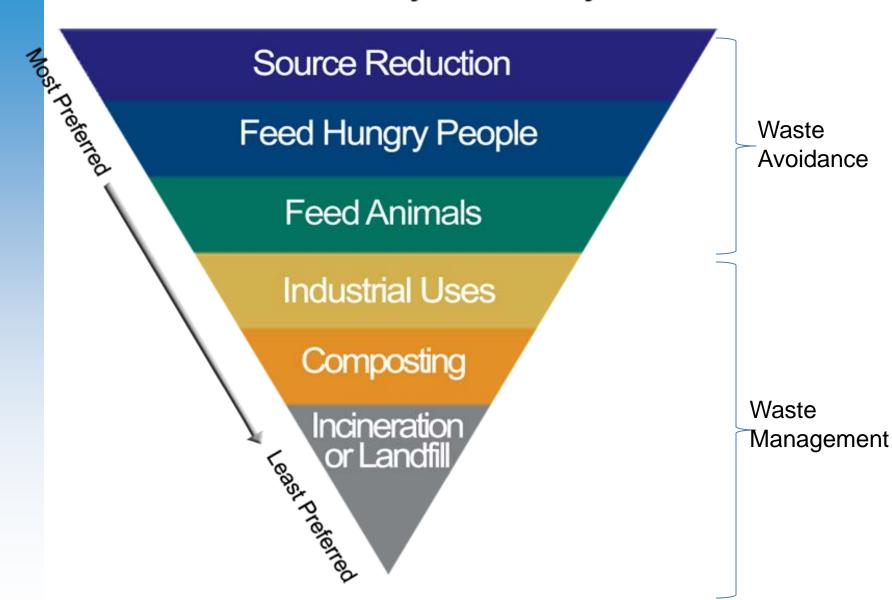
- Packaging accounts for 23% of land-filled material
- Food related packaging and serviceware is a large contributor to marine debris
- Reducing US packaging by 50% would save 105 million MTCO2e
 - Equivalent to removing 20 million passenger vehicles from the road







Food Recovery Hierarchy







Avoiding Food Waste

Source Reduction

Less wasted food and packaging: spend less on purchasing, preparing and disposing

Feed People: donate unwanted food

Good Samaritan law nationally and in every state

Many organizations can help

Benefit local community

Feed Animals

Local farmers or zoos can use food scraps as animal feed





Food Waste Management

Industrial Uses

Fat, oil and grease (FOG) converted into soaps, cosmetics, and biodiesel fuel

Compost

Turn unwanted food into valuable soil amendment



EPA's Free Food Waste Resources

- Food Recovery Challenge, WasteWise
- Food Waste Challenge
- Food Too Good to Waste
- Reducing Wasted Food and Packaging Toolkit
- Food Waste Management Cost Calculator
- Co-Eat Calculator
- Other Resources





Food Recovery Challenge

Challenges organizations to reduce amount of food sent to landfills

Goal: To reduce food waste reaching landfills and divert surplus food for better uses through:

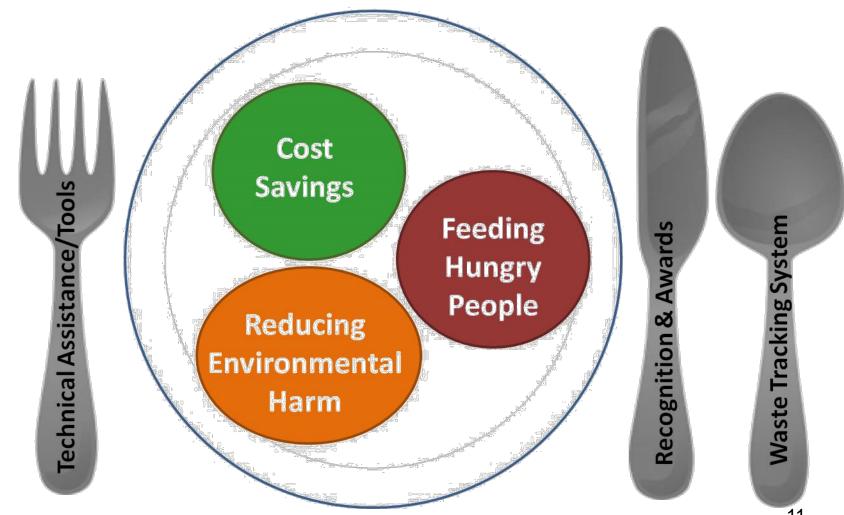
- 1. Prevention
- 2. Donation &/or
- 3. Composting

To join or for more information, contact Wendi Shafir at shafir.wendi@epa.gov or Andre Villasenor at villasenor.andre@epa.gov





Join FRC & Take a Bite Out of Food Waste!





Join the Food Recovery Challenge

- ReTRAC data management system
 - Tracks food waste practices (donation, prevention, composting)
 - Web-based and secure
 - Converts savings to GHG and other metrics
 - Cars off the road
 - Greenhouse gas reductions
- Regular webinars on food waste related issues
- Website with case studies, tools, templates, and other outreach materials
- Telephone assistance available



Who's in the Food Recovery Challenge? Over 600 to date













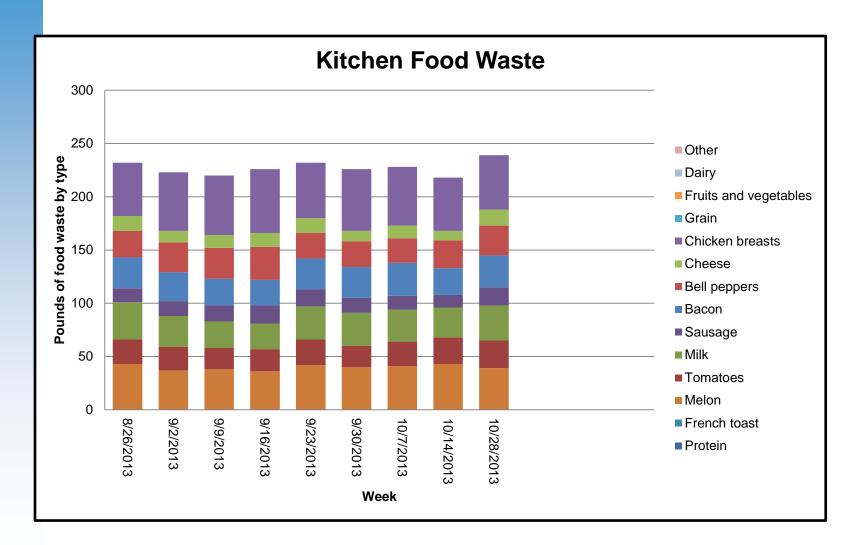






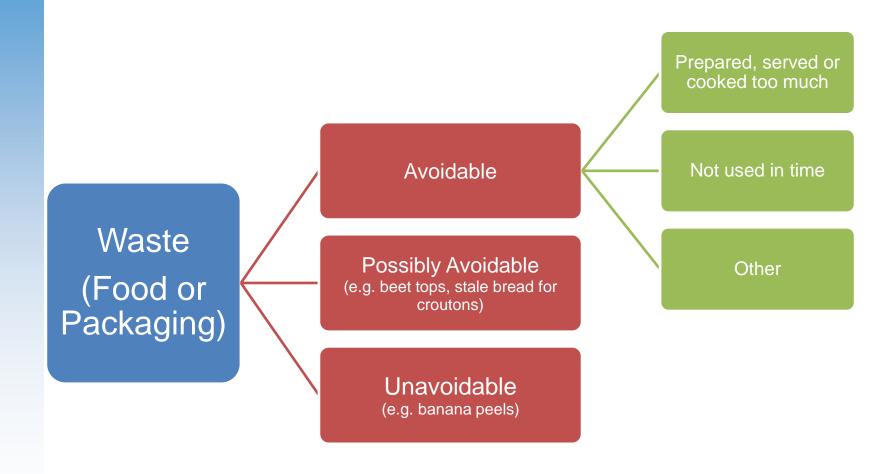


Reducing Wasted Food & Packaging Toolkit






Identify Opportunities for Targeted Interventions





The Toolkit Guide

- Helps tool users take the data collected and turn it into action
- Identifies opportunities for:
 - Pre-consumer source reduction
 - Post-consumer recovery
- Provides:
 - Case Studies
 - Instructions on how to calculate the potential cost savings
 - Checklists
- http://www.epa.gov/foodrecovery/tools/index.htm





Food Waste Management Cost Calculator

- Estimates cost of alternatives to landfill
 - Source Reduction
 - Donation
 - Composting
 - Recycling Yellow Grease
- Allows site-specific data
- Excel Spreadsheet Tool







To join the Food Recovery Challenge, contact Wendi Shafir at shafir.wendi@epa.gov or Andre Villasenor at villasenor.andre@epa.gov

Amanda Hong hong.amanda@epa.gov 415-947-4103

